MODEL: R6S-YV2

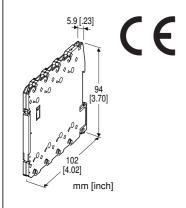
Remote I/O R6 Series

DC VOLTAGE OUTPUT MODULE

(2 points, Tension clamp)

Functions & Features

- 2 channels for DC voltage output, compact size remote I/O module
- Output range adjustment with DIP switch or PC configurator



MODEL: R6S-YV2[1]

ORDERING INFORMATION

Code number: R6S-YV2[1]

Specify a code from below for [1].

(e.g. R6S-YV2/Q)

• Specify the specification for option code /Q

(e.g. /C01)

[1] OPTIONS

blank: none

/Q: With options (specify the specification)

SPECIFICATIONS OF OPTION: Q

COATING

/C01: Silicone coating /C02: Polyurethane coating

RELATED PRODUCTS

• PC configurator software (model: R6CON)

Downloadable at M-System's web site.

A dedicated cable is required to connect the module to the PC. Please refer to the internet software download site or the users manual for the PC configurator for applicable cable types.

GENERAL SPECIFICATIONS

Connection

Internal bus: Via the Installation Base (model: R6S-BS)

Output: Tension clamp

(Applicable wire size: 0.2 to 2.5 mm², stripped length 8 mm) **Internal power**: Via the Installation Base (model: R6S-BS)

Housing material: Flame-resistant resin (black)

Isolation: Output 1 to output 2 to internal bus or internal

power

Zero adjustments: PC programming **Span adjustments**: PC programming

Output range: Selectable with the side DIP SW or PC

programming

Module address: Selectable with DIP and rotary switches on

the side

Output at the loss of communication: Selectable with the

side DIP SW

Configuration mode: With DIP switches on the side panel **Power indicator**: Green LED; Refer to the istruction manual

for details.

Status indicator: Bi-color (red/green) LED; Refer to the instruction manual for details.

OUTPUT SPECIFICATIONS

Overrange output: -11.5 - +11.5 V DC or -15 to +115 %
■ Narrow Span: -1 - +1 V, 0 - 1 V, -0.5 - +0.5 V DC

Load resistance: $10 \text{ k}\Omega \text{ min.}$

■ Wide Span: -10 - +10 V, -5 - +5 V,

0 - 10 V, 0 - 5 V, 1 - 5 V DCLoad resistance: $10 \text{ k}\Omega \text{ min}$.

INSTALLATION

Current consumption: 25 mA

Operating temperature: -10 to +55°C (14 to 131°F)
Operating humidity: 30 to 90 %RH (non-condensing)

Atmosphere: No corrosive gas or heavy dust **Mounting**: Installation Base (model: R6S-BS)

Weight: 60 g (2.1 oz)

PERFORMANCE

Conversion accuracy: ±0.1 %

Data range: 0 - 10000 of the output range

Data allocation: 2

Temp. coefficient: $\pm 0.01 \%/^{\circ} C (\pm 0.006 \%/^{\circ} F)$ Response time: $\leq 0.25 \text{ sec.} (0 - 90 \%)$ Line voltage effect: $\pm 0.1 \%$ over voltage range Insulation resistance: $\geq 100 \text{ M}\Omega$ with 500 V DC

Dielectric strength: 1500 V AC @ 1 minute (output 1 to output 2 to internal bus or internal power to ground)



MODEL: R6S-YV2

STANDARDS & APPROVALS

EU conformity:

EMC Directive

EMI EN 61000-6-4

EMS EN 61000-6-2

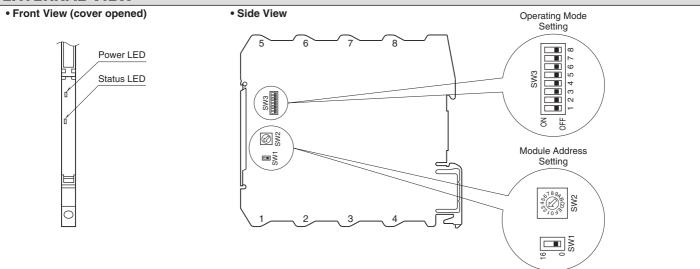
RoHS Directive

FUNCTIONS

■ OUTPUT HOLD

The output function in case of a loss of communication is selectable with the side DIP SW: Reset the output (to -15 % or -11.5 V), Hold the output (last normally received data) or Fix the output at a specific value (PC programming). The output is held at -11.5 V or -15 % of the output range until normal data is received at the startup.

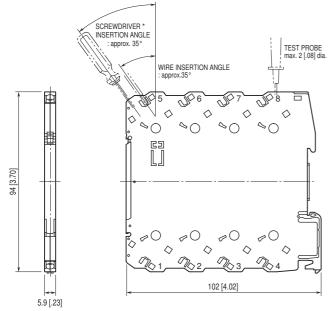
EXTERNAL VIEW



Refer to the instruction manual for setting procedures.

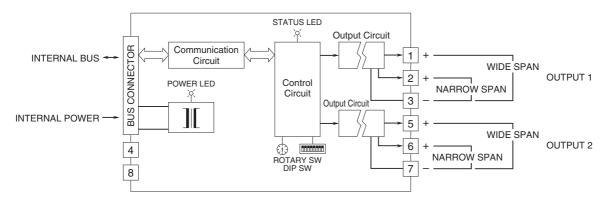
MODEL: R6S-YV2

EXTERNAL DIMENSIONS & TERMINAL ASSIGNMENTS unit: mm [inch]



*Use a minus screwdriver: tip width 3.8 mm max., tip thickness 0.5 to 0.6 mm

SCHEMATIC CIRCUITRY & CONNECTION DIAGRAM



 Λ

Specifications are subject to change without notice.