MODEL: MD74R

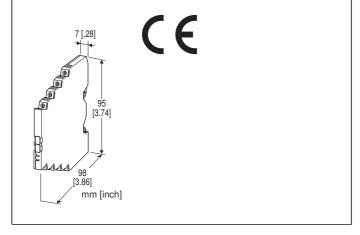
Lightning Surge Protectors for Electronics Equipment M-RESTER

LIGHTNING SURGE PROTECTOR FOR RS-485 / RS-422

(ultra-slim)

Functions & Features

- High discharge current capacity 20 kA (8 / 20 $\mu s),$ 1 kA (10 / 350 $\mu s)$
- Ultra-thin 7-mm-wide module can be mounted in high density
- Excellent protection employing multi-stage SPD circuits
- · DIN rail mounting and grounding
- Shield terminal provided



MODEL: MD74R-[1][2]

ORDERING INFORMATION

Code number: MD74R-[1][2]

Specify a code from below for a

Specify a code from below for each of [1] and [2].

(e.g. MD74R-FG/Q)

 Specify the specification for option code /Q (e.g. /C01)

[1] SHIELD TERMINAL (to earth)

FF: Floating **FG**: Grounding

[2] OPTIONS

blank: none

/Q: Options other than the above (specify the specification)

SPECIFICATIONS OF OPTION: Q

COATING (For the detail, refer to M-System's web site.)

/C01: Silicone coating /C02: Polyurethane coating

MSYSTEM M-SYSTEM CO., LTD. https://www.m-system.co.jp/

GENERAL SPECIFICATIONS

Construction: Slim-sized front terminal structure

Degree of protection: IP20

Connection: Euro terminal block (torque 0.3 N·m)

Applicable wire size: 0.2 - 2.5 mm², stripped length 8 mm

Grounding: DIN Rail

Housing material: Flame-resistant resin (black)

INSTALLATION

Operating temperature: -25 to +85°C (-13 to +185°F)
Operating humidity: 30 to 90 %RH (non-condensing)

Mounting: DIN Rail (TH35-7.5, 1-mm-thick)

Oxide film on the surface of an aluminium DIN rail may lower the electric conductivity between this module and the

ground. Use a steel or copper rail.

Weight: 70 g (2.5 oz)

PERFORMANCE

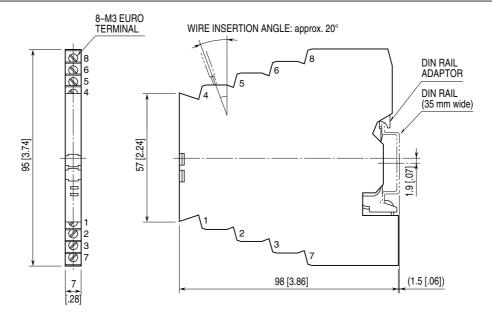
	LINE TO LINE	LINE TO SG	LINE/SG TO EARTH	SHLD TO EARTH
Max. continuous operating voltage (Uc)	±5V	5V	±160V	±160V*1
Voltage protection level (Up) @4kV (1.2 / 50 µs)	±25V	25V	±800V	±800V*1
Leakage current @Uc	≤ 200µA	≤ 200µA	≤ 10µA	≤ 10µA*1
Response time	≤ 4 nsec.	≤ 4 nsec.	≤ 20 nsec.	≤ 20 nsec.*1
Approx. capacitance @ 100 kHz	300 pF	300 pF	100 pF	100 pF
Max. discharge current (Imax)	20kA (8 / 20 μs), 1.0kA (10 / 350 μs)			
Nominal current (I _N)	100mA			
Internal series resistance	2Ω ±10% per line			
Input attenuation	-0.5 dB max. @DC2.0 MHz, Z0 = 110Ω			
Surge protection	IEC 61643-21 Categories C1, C2, D1			

^{*1.} Values for the floating type (FF). Shortcircuited for the grounding type (FG).

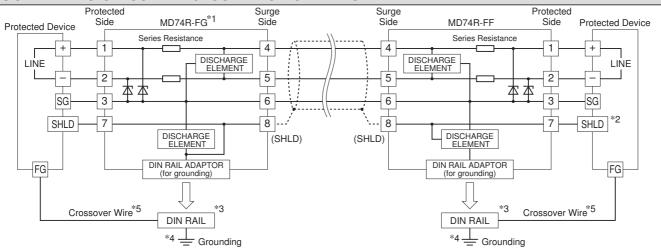
STANDARDS & APPROVALS

EU conformity: EMC Directive EMI EN 61000-6-4 EMS EN 61000-6-2 RoHS Directive

EXTERNAL DIMENSIONS & TERMINAL ASSIGNMENTS unit: mm [inch]



SCHEMATIC CIRCUITRY & CONNECTION DIAGRAM



- *1. Choose the MD74R-FG when the shield wire is to be grounded.
- *2. When SHLD and SG terminals are not isolated, DO NOT connect the surge protector's terminal 7 to SHLD.

 *3. Oxide film on the surface of an aluminium rail may lower the electric conductivity between this module and the ground. Use a steel or copper rail.
- *4. Be sure to ground the DIN rail. Recommended grounding resistance max. 100 ohms.
- *5. Cross-wire from the DIN rail to the metal housing of the protected device to equalize the ground potential. Ground only the surge protector when the protected device has no grounding terminal.



Specifications are subject to change without notice.